AIM Hand Rail System

The AIM Handrail System provides the flexibility of design to configure your system to meet the specific needs of your application.

Our modular components provide unlimited possibilities and at the same time offer the strength and esthetic appearance. This product meets all ADA guidelines and comes with a 100% quality satisfaction Guarantee.

Installation Options:


Multiple configurations can be designed for any application. Several examples are shown below for tub, shower and toilets. The AIM Hand Rail System can be installed wherever support and assistance is needed an is not limited to these select configurations.

				Cas	e List
Item#	Description	Color	U/M	Pac	k Price
9900	16" Bar	White	Ea.	6	\$12.16
9901	Extension Tee	White	Ea	6	9.96
9902	Inside Wall Connector	White	Ea	6	9.96
9903	End Elbow Connector	White	Ea	6	9.96
9904	90 Corner Connector	White	Ea	6	9.96
9905	Flange Wall Connector	· White	Ea	6	9.96
9906	Cover Flange	White	Ea	6	5.90
9950	16" Straight Bar Kit	White	Ea	1	29.00
9960	32" Straight Bar Kit	White	Ea	1	50.10

Meets ANSI Standards



Federal ADA guidelines for grab bars are met or exceeded by the American National Standard (ANSI A117.1-1986)





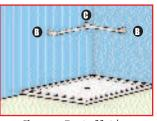


9904



9906

9905



Shower Installation
Qty. Item # Description
2 9900 16" Bar
2 9903 End Elbows
Connectors
1 9902 Inside Wall
Connector



9901

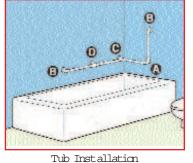
Complies with the
American National Standard
(ANSI) A117.1-1986

9903



0

90 Bend with Extension
Qty.Item # Description
3 9900 16" Bar
2 9903 End Elbows Connectors
1 9904 90 Corner Connector
1 9901 Extension Tee



 Qty. Item #
 Description

 4
 9900
 16" Bar

 2
 9903
 End Elbows Connectors

 1
 9902
 Inside Wall Connector

 1
 9904
 90 Corner Connector

 1
 9901
 Extension Tee



Toilet Installation

Qty. Item # Description

2 9900 16" Bar

2 9903 End Elbows

Connectors



Qty. Item # Description
2 9900 16" Bar
2 9903 End Elbows Connectors
1 9904 90 Corner Connector